





"There is no better way to thank God for your sight than by giving a helping hand to someone in the dark." // Helen Keller



I recently returned from trips to both Africa and South America. Even with so much effort being thrown at the world's vision issues, I am amazed at just how much more there is to be done. Sending foreign doctors to do the work is inefficient, not to mention the potential problems it creates post-operatively. With each trip I am more convinced that our model is on target. Yes, formulating a plan around the locals can open the door to variables that make the process move slower and resemble more of "their" organizational style. But this is not necessarily a bad thing. A self-sustainable program, that strengthens the local medical community, should be the goal of all humanitarian aid. Fortunately Dr. Jackson made this our founding principle.

As I mentioned, our model works! This year we hit a benchmark.... we surpassed 100,000 surgeries. We saw over 1,000,000 patients in addition to screening close to 400,000 school kids for glasses. With that being said, we are still just scratching the surface. With our infrastructure in place, growth is getting easier. I hope that as you become more familiar with our model, you will find it in your heart to help us to reach out to those being left behind. We should all feel some angst knowing that millions are sitting in the dark unnecessarily. Please be generous as you join us. There is truly no other donation you can make that changes lives so dramatically.

from dark to light from insecurity to confidence from confusion to clarity from a victim to empowerment from adversity to opportunity

Thank you so very much,

DOUG JACKSON CEO, CHARITYVISION INTERNATIONAL 801.687.9699

ABLE OF CONTENTS

TABLE OF CONTENTS

01	OUR STORY	
	CHARITYVISION	02
	OUR MODEL	03
10	2018 RECAP	
	30 YEAR ANNIVERSARY	11
	PHILIPPINES EXPEDITION	12
	PERU EXPEDITION	12
	PATIENT STORY 01	13
	PATIENT STORY 02	14
	30TH ANNIVERSARY	15
18	BELIEVERS IN OUR CAUSE	
	DONORS	19
	BOARD OF DIRECTORS	21
22	FINANCIALS	
	INDEPENDENT AUDITOR'S LETTER	23
	STATEMENT OF FINANCIAL POSITION	24
	STATEMENTS OF ACTIVITIES	25
	STATEMENTS OF FUNCTIONAL EXPENSES	26
	SUMMARY BY COUNTRY	27













CHARITYVISION

is a non-profit, 501 (c)(3) focused on preventing blindness and restoring sight to people in developing nations by implementing sustainable solutions. Over the past 25+ years, local doctors in impoverished countries have performed hundreds of thousands of life-changing surgeries that cost on average only 25 dollars.

Surgeries change not only the lives of those who are blind, but also the lives of families, friends and caretakers. Sight allows for meaningful employment and the ability to care for one's family. Sight allows for autonomy. Our work also provides doctors with a constant stream of patients. Our vision goes beyond simply restoring sight; we believe we will revitalize communities and, ultimately, nations.

OUR MODEL

The secret of our success stems from sustainability: we partner with local physicians throughout the world.

We provide skilled native physicians with the surgical equipment and supplies they need to be successful.

They provide their talent and time at no cost to patients living in poverty. The result is a network of developing health services systems that perform charitable surgeries.



CV PROVIDES:


FINANCIAL RESOURCES

CV PROVIDES:

MEDICAL & SURGICAL SUPPLIES/EQUIPMENT

CV PROVIDES:

INFRASTRUCTURE FACILITIES



SCREENINGS/OUTREACH

LIFE-CHANGING SURGERIES & FOLLOW-UP CARE

IMPROVED & STRENGTHENED LOCAL MEDICAL COMMUNITY

PHYSICIAN

- KNOWS THE LANGUAGE AND CULTURE
- IS PROFICIENT IN THE TYPES OF MEDICAL PROCEDURES REQUIRED
- PROVIDES CONTINUOUS LOCAL FOLLOW UP
- BECOMES AN ESSENTIAL PART OF THE LOCAL MEDICAL COMMUNITY
- HELPS TO BUILD A SUSTAINABLE CHARITY PROGRAM
- BECOMES A PERMANENT PARTNER IN THE FIGHT AGAINST NEEDLESS BLINDNESS







In May of 2018 we went to Tarapoto, Peru with Kortni Jeane Swimmers. We went on 3 outreaches and toured around the Amazon rainforest. The donation from this expedition was used to buy an anesthesia machine for our local partner, Dr. Arevalo. The donation made it possible for Dr. Arevalo to perform surgeries on children, which hadn't been possible before.











BELIEVERS IN OUR CAUSE



DONORS

We express sincere gratitude to the individuals and organizations who have caught our vision and generously donated to our cause with cash and or in-kind donations of supplies and services.

\$100,000+

JOAN & TIM FENTON FAMILY FOUNDATION
WALT & PEGGY PLUMB
ARMROD CHARITABLE FOUNDATION
NUSKIN FORCE FOR GOOD
MITT & ANN ROMNEY
BRUCE LINDORF MEMORIAL FUND
KEM & CAROLYN GARDNER

\$50,000+

Kathleen & Branson Call Richard & Susan Jacobsen The Sabin's Children Foundation

\$25.000+

Bertin Family Foundation
Richard & Nancy Marriott Foundation
American Express Center forCommunity Development
Ronald Ferrin

Jack & Charles Wheatley Farell Family Foundation

John Jarstad

Jeremy & Kristin Andrus Family Giving Fund

Loran & Doris Cook

Charles & Marilyn Fletcher

Josh & Jen Romney

\$10,000+

Rotary Club of Dar Es Salaam

Vern & Carol Tueller

Morgan Stanley

Tom & LaDawn Painter

1-800-CONTACTS

Adobe

Ron Loynds

Bruce and Lori Tabb

Craig & Mary Romney

Ouelessebougou Alliance

The Brenda C. Sederberg Fund

Beesley Family Foundation

Bamboo HR LLC

Nico and Kortni Niccoli (Kortni Jeane

Swimsuits)

\$5,000+

Duane & Glenda Millard

Haruo & Yoshi Miyagi

Robert AhPing

Jeffrey & Victoria Schmidt

Menlo Smith William Jackson Foundation for Advanced Philanthropy
UTU Global Humanitarian Alliance

Verna Lovina Miller

Medical Equipment Partners

\$2,000+

Steven & Cindi Nelson

Purpose Portfolio Foundation

Nancy Thurston

Timothy & Stephanie Shumway

Hannah Knapp

Bryce Winward

Jordan Sollars

Rebecca Southwick

Robert Jackson

Erynn Montgomery

NCO LLC

Academy Mortgage Corporation

Run UV. LLC

America's Best Local Charities

Megan Lifferth Robert Hulbert

Joseph Jensen

DONORS

CHARITY VISION

BOARD OF DIRECTORS















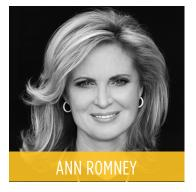


















BOARD OF DIRECTORS



INDEPENDENT AUDITOR'S LETTER



We have audited the accompanying financial statements of CharityVision International, Inc. (a Utah nonprofit organization), which comprise the statements of financial position as of December 31, 2017 and 2016 and the related statements of activities, functional expenses, and cash flows for the years then ended, and the related notes to the financial statements.

MANAGEMENT'S RESPONSIBILITY FOR THE FINANCIAL STATEMENTS

Management is responsible for the preparation and fair presentation of these financial statements in accordance with accounting principles generally accepted in the United States of America; this includes the design, implementation, and maintenance of internal control relevant to the preparation and fair presentation of financial statements that are free from material misstatement, whether due to fraud or error.

AUDITOR'S RESPONSIBILITY

Our responsibility is to express an opinion on these financial statements based on our audits. We conducted our audits in accordance with auditing standards generally accepted in the United States of America. Those standards require that we plan and perform the audits to obtain reasonable assurance about whether the financial statements are free of material misstatement.

An audit involves performing procedures to obtain audit evidence about the amounts and disclosures in the financial statements. The procedures selected depend on the auditor's judgment, including the assessment of the risks of material misstatement of the financial statements, whether due to fraud or error. In making those risk assessments, the auditor considers internal control relevant to the entity's preparation and fair presentation of the financial statements in order to design audit procedures that are appropriate in the circumstances, but not for the purpose of expressing an opinion on the effectiveness of the entity's internal control. Accordingly, we express no such opinion. An audit also

includes evaluating the appropriateness of accounting policies used and the reasonableness of significant accounting estimates made by management, as well as evaluating the overall presentation of the financial statements.

We believe that the audit evidence we have obtained is sufficient and appropriate to provide a basis for our audit opinion.

OPINION

In our opinion, the financial statements referred to above present fairly, in all material respects, the financial position of CharityVision International, Inc. as of December 31, 2018 and 2017 and the changes in its net assets and its cash flows for the years then ended, in accordance with accounting principles generally accepted in the United States of America.

Orem, Utah

September 3, 2018"

Squire of Company, PC

OREM, UTAH October 10, 2019

STATEMENT OF FINANCIAL POSITION

DECEMBER 31	2018	2017
	ASSETS & LIABILITIES	
CURRENT ASSETS:		
CASH	\$1,169,461	\$1,097,212
ACCOUNTS RECEIVABLE	\$107,715	\$354,585
CONTRIBUTIONS RECEIVABLE	\$-	\$43,193
PREPAID EXPENSES	\$30,820	\$29,191
INVENTORY	\$8,856,489	\$10,094,826
TOTAL CURRENT ASSETS	\$10,164,485	\$11,619,007
NET FIXED ASSETS	\$25,728	\$27,914
TOTAL ASSETS:	\$10,589,995	\$12,197,759
CURRENT LIABILITIES:		
ACCOUNTS PAYABLE	\$16,302	\$478,727
ACCRUED EXPENSES	\$296,766	\$42,727
TOTAL CURRENT LIABILITIES	\$462,015	\$672,510
NET ASSETS:		
UNRESTRICTED DESIGNATED FOR		
INVENTORY	\$8,856,489	\$10,094,826
UNDESIGNATED	\$1,000,475	\$1,036,287
TEMPORARII Y		
RESTRICTED	\$-	\$-
TOTAL NET ASSETS	\$9,886,964	\$11,131,113
TOTAL LIABILITIES & NET ASSETS	\$10,589,995	\$12,197,759
IVINE EINDIEITED & REI NOOFIS	410,000,000	Ţ.m,107,700



STATEMENT OF ACTIVITIES

DECEMBER 31		2018	2017			
UNRESTRICTED NET ASSETS						
SUPPORT & REVENUE:						
DONATIONS		\$2,486,022	\$2,010,705			
IN-KIND DONATIONS		\$8,076,672	\$12,813,746			
NET SPECIAL EVENTS		\$110,189	\$355,118			
NET SALES OF MEDICAL EQUIPM	ENT	\$1,304,351	\$817,403			
NET ASSETS RELEASED FROM RESTRICTIONS		\$-	\$370,000			
TOTAL SUPPORT & REVENUE		\$11,977,234	\$16,366,972			
EXPENSES:						
PROGRAM SERVICES		\$12,188,235	\$11,680,298			
MANAGEMENT & GENERAL		\$810,373	\$199,572			
FUNDRASING		\$73,439	\$68,693			
TOTAL EXPENSES		\$13,251,383	\$11,948,563			
CHANGE IN UNRESTRICTED NET ASSETS		\$1,274,149	\$4,418,409			

TEMPORARILY RESTRICTED NET ASSETS					
DONATIONS	\$30,000	\$-			
NET ASSETS RELEASED FROM RESTRICTIONS	\$-	(\$370,000)			
CHANGE IN TEMPORARILY RESTRICTED NET AS	SETS \$30,000	\$370,000			
CHANGE IN NET ASSETS	(\$1,244,149)	\$4,048,409			
NET ASSETS AT BEGINNING YEAR	\$11,131,113	\$7,082,704			
NET ASSETS AT END OF YEAR	\$9,886,964	\$11,131,113			



STATEMENT OF FUNCTIONAL EXPENSES

	PROGRAM SERVICE	MANAGEMENT & GENERAL	FUNDRAISING	TOTAL FUNCTIONAL EXPENSES		
YEAR ENDED DECEMBER 31, 2018						
WAGES & PAYROLL TAXES*	\$922,518	\$129,860	\$70,172	\$1,122,550		
IN-KIND GRANTS	\$9,693,661	-	-	\$9,693,661		
GRANTS	\$2,104,957	-	-	\$2,104,957		
SHIPPING*	-	-	-	-		
PROFESSIONAL SERVICES	\$18,801	\$30,442	\$1,050	\$50,293		
ADMINISTRATIVE*	\$9,079	\$11,676	-	\$20,755		
TRAVEL	\$26,386	\$2,573	\$1,051	\$30,010		
DEPRECIATION	\$4,975	\$4,785	-	\$9,760		
OTHER	\$1,265	-	\$1,166	\$2,431		
OCCUPANCY	\$216,966	-	-	\$216,966		
TOTAL	\$12,998,608	\$199,572	\$68,693	\$13,251,383		

*As of 1/1/15 CharityVision acquired what is now a wholly owned for-profit subsidiary that sells used medical equipment. All of these added expenditures are now included in our consolidated Annual Report.

YEAR ENDED DECEMBER 31, 2017

WAGES & PAYROLL TAXES*	\$600,083	\$76,319	\$61,829	\$738,231
IN-KIND GRANTS	\$8,928,373	-	-	\$8,928,373
GRANTS	\$1,909,646	-	-	\$1,909,646
SHIPPING*	-	-	-	-
PROFESSIONAL SERVICES	\$8,181	\$60,206	\$1,911	\$70,298
ADMINISTRATIVE*	\$8,109	\$19,734	-	\$27,843
TRAVEL	\$18,961	\$10,526	\$4,488	\$33,975
DEPRECIATION	\$4,568	\$5,729	-	\$10,297
OTHER	\$235	\$27,058	\$465	\$27,758
OCCUPANCY	\$202,142	-	-	\$202,142
TOTAL	\$11,680,298	\$199,572	\$68,693	\$11,948,563

SUMMARY BY COUNTRY

COUNTRY	GLASSES DONATED	PATIENTS SCREEENED	SURGERIES	OUTREACHES
Afghanistan	-	21,498	1,476	-
Argentina	10,863	34,708	6,741	-
Bolivia	3,390	4,748	68	34
Burma	-	1,922	1,922	-
Colombia	319	24,687	-	23
El Salvador	40,855	762,724	5,363	1,139
Haiti	3,650	20,161	1,528	44
India	1,500	44,771	28,695	225
Indonesia	-	-	579	12
Kenya	-	1,000	1,000	-
Kiribati	-	575	3,215	-
Madagascar	3,945	17,459	1,169	32
Mali	-	320	320	1
Nepal	-	8000	8000	-
Pakistan	2,848	21,835	3,047	32
Paraguay	505	2,137	1,632	-
Peru	1,776	7,223	6,546	19
Philippines	-	30,190	7,198	150
Samoa	-	6,318	10,836	-
Tanzania	3,796	42,374	7,716	85
Tonga	-	6,601	11,418	-
United States	3,672	13,214	-	157
TOTAL	77,119	1,072,465	108,942	1,953

PATIENTS SCREENED

1,072,465

GLASSES DONATED

∞ 77,119

SURGERIES

108,942

OUTREACHES

1,953

AVERAGE COST PER SURGERY

\$ \$24.23

charity vision our vision is restoring theirs