







"The only thing worse than being blind is having sight but no vision." -Helen Keller



First of all, thank you very much for your support. We honor the trust you have placed in us, and take seriously our stewardship with your funds and/or products donated.

In our modern society, the effects of blindness are dramatic in the lives of far too many individuals. It is an epidemic that seems far from a reality to most of us in the developed world. The truth is however, that we can and therefore we must, step in and provide a successful, safe, and inexpensive cure.

Last year we did around 80,000 surgeries, we screened over 500,000 individuals (more than 100,000 of which were school children), and distributed close to 70,000 pairs of glasses.... certainly a year to be proud of.

Our overhead is less than 5% and we have now found a way to fund all of that internally – so 100% of your donation goes to program expenses! Because of our network of suppliers and medical partners, our costs per surgery remain around \$25 and our costs for a prescription pair of glasses is around \$10. The CharityVision team around the world works hard to keep those numbers in check and to set the standard for efficiency. We thrive on it.

How do we do it? We partner with the local medical professionals. We give them the tools and supplies they need for the work. They are thrilled to be involved. It is a win, win, win. Our in-country advocates oversee the work and document the results. These medical professionals now have state of the art equipment for their year-round use, and the poor have a place to go where they will not be turned away.

2017 will only get better - thank you so very much

Doug Jackson

CEO, CHARITYVISION INTERNATIONAL

ABI F OF CONTENTS

TABLE OF CONTENTS

| 01 | OUR STORY | |
|----|-----------------------------------|----|
| | CHARITYVISION | 02 |
| | WHY VISION? | 03 |
| | NEEDLESS BLINDNESS | 04 |
| 05 | HOW WE ARE DIFFERENT | |
| | OUR MODEL | 06 |
| | OUR HISTORY | 07 |
| | WHERE WE OPERATE | 08 |
| | EFFICIENCY EXPERTS | 09 |
| 10 | 2016 RECAP | |
| | CV FIGHT NIGHT | 11 |
| | ROCKWELL RELAY | 12 |
| | CASINO NIGHT | 12 |
| | EXPEDITIONS | 13 |
| | MEET KUSMI | 14 |
| | MEET GUL | 15 |
| | MEET EMERSON | 16 |
| | SIGHT BUDDIES | 17 |
| 18 | BELIEVERS IN OUR CAUSE | |
| | DONORS | 19 |
| | PARTNERSHIPS | 20 |
| | BOARD OF DIRECTORS | 21 |
| 22 | FINANCIALS | |
| | INDEPENDENT AUDITOR'S LETTER | 23 |
| | STATEMENT OF FINANCIAL POSITION | 24 |
| | STATEMENTS OF ACTIVITIES | 25 |
| | STATEMENTS OF FUNCTIONAL EXPENSES | 26 |
| | SUMMARY BY COUNTRY | 27 |














CHARITYVISION

is a non-profit, 501 (c)(3) focused on preventing blindness and restoring sight to people in developing nations by implementing sustainable solutions. Over the past 30 years, local doctors in impoverished countries have perform hundreds of thousands of life-changing surgeries—that cost on average only 25 dollars.

Surgeries change not only the lives of those who are blind, but also the families, friends and caretakers. Sight allows for meaningful employment and the ability to care for one's family. Sight allows for autonomy. Our work also provides doctors with a constant stream of patients. Our vision goes beyond simply restoring sight; we believe we will revitalize communities and, ultimately, nations.

WHY VISION?

Of all the curable and tragic medical conditions that can affect us, nothing is as debilitating as blindness. It drastically impacts families and inhibits a person's ability to provide, learn and care for their own basic needs. Blindness is an epidemic that needs our immediate attention.







2 BILLION WORLDWIDE

DON'T HAVE ACCESS TO AFFORDABLE EYECARE & GLASSES

245 MILLION HAVE DEBILITATING LOW VISION

GRASPING ONLY SHADOWS & VAGUE SHAPES

OF THE BLIND

IN DEVELOPING COUNTRIES

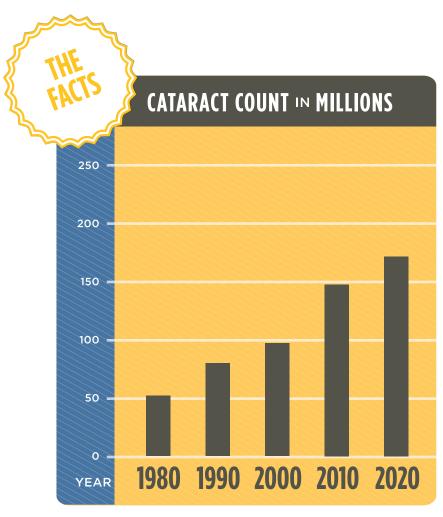
YOU CAN HELP

COULD SEE AGAIN 16 MILLION

WITH A SIMPLE PROCEDURE

IF WE DON'T HELP, WHO WILL?

By 2020, the World Health Organization estimates that 165 million people worldwide will be affected by cataracts. Approximately 20% of all school childern need glasses to see the board clearly. If we don't help, who will?







OUR MODEL

The secret of our success stems from sustainability: we partner with local physicians throughout the world. We provide skilled native physicians with the surgical equipment and supplies they need to be successful. In turn, they provide their time and talent to impoverished patients. The result is a network of developing health services systems that perform charitable surgeries.



LOCAL PHYSICIAN

- KNOWS THE LANGUAGE AND CULTURE
- •PROFICIENT IN THE TYPES OF MEDICAL PROCEDURES REQUIRED
- PROVIDES CONTINUOUS LOCAL FOLLOW UP
- BECOMES AN ESSENTIAL PART OF THE LOCAL MEDICAL COMMUNITY
- HELPS TO BUILD A SUSTAINABLE CHARITY PROGRAM
- BECOMES A PERMANENT PARTNER IN THE FIGHT AGAINST NEEDLESS BLINDNESS



CV PROVIDES:

FINANCIAL RESOURCES

CV PROVIDES:

MEDICAL & SURGICAL SUPPLIES/EQUIPMENT

CV PROVIDES:

INFRASTRUCTURE FACILITIES



SCREENINGS/OUTREACH

LIFE-CHANGING SURGERIES & FOLLOW-UP CARE

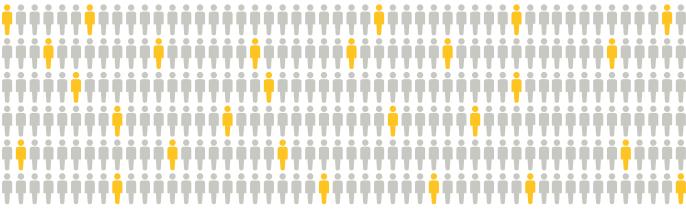
IMPROVED & STRENGTHENED LOCAL MEDICAL COMMUNITY

OUR HISTORY

Since 1987, we've provided over 510,000 surgeries to people suffering from needless blindness and other debilitating health problems. We now average about 80,000 new procedures a year from our network of partners around the world.



5.5 MILLION PATIENTS HAVE BEEN SCREENED IN THE PAST 29+ YEARS

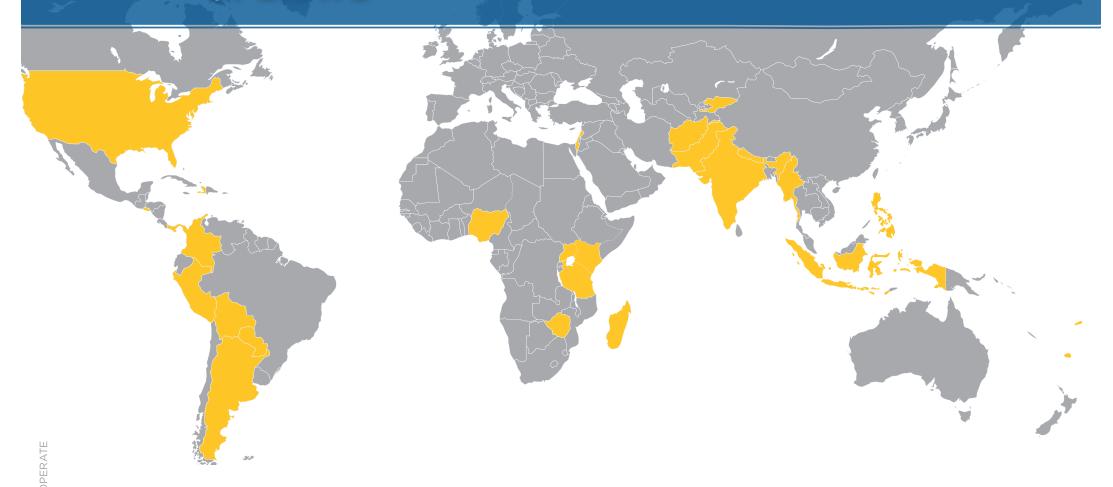


PERFORMED 510,000 SURGICAL PROCEDURES

= 10,000 PATIENTS

WHERE WE OPERATE

In 2016, we made a difference in 27 countries. The need is vast—we go where we can partner with experts who share our vision. To ensure that our efforts are sustainable and long-lasting, our focus is building relationships that last,



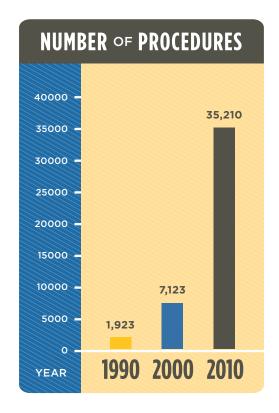
AFGHANISTAN | ARGENTINA | BOLIVIA | BURMA | COLOMBIA | EL SALVADOR | HAITI | INDIA | INDONESIA | ISREAL | KENYA | KIRIBATI | KYRGYZSTAN | LEBANON | MADAGASCAR | NEPAL | NIGERIA | PAKISTAN | PARAGUAY | PERU | PHILIPPINES | SAMOA | TANZANIA | TONGA | UGANDA | USA | ZIMBABWE

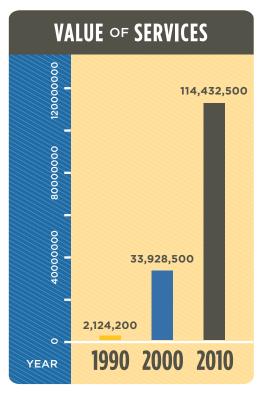
EFFICIENCY EXPERTS

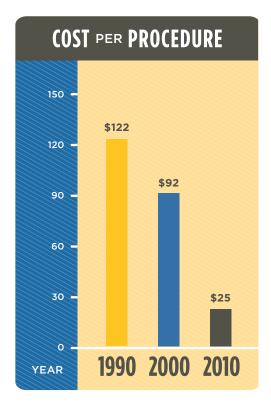
Stretching donations is a skill. Many fine companies donate used and new equipment and supplies to our cause. Countless people donate their time and talents and resources. Keeping overhead low and building smart partnerships helps us remain efficient; it helps us serve more people in need of seeing.

29+ YEARS OF ACCOMPLISHMENT

MORE PROCEDURES, MORE VALUE, LOWER COST









CV FIGHT NIGHT

MARIO LOPEZVS. THE GOLDEN BOY

Once again, putting the fun back in fundraising! On June 11th, round two of CharityVision's Fight Night took place in Salt Lake City. Mario Lopez hopped in the ring to battle it out with "The Golden Boy", Oscar De La Hoya. Mitt Romney also jumped in the ring for a masked luchador performance. This celebrity boxing night raised funds for CharityVision's never-ending fight against blindness. Thank you to all of the wonderful partners and donors that made this possible!



ROCKWEII RELAY ns of 4 raced 525 miles, from Moab all the way to

Teams of 4 raced 525 miles, from Moab all the way to St. George in this cycling relay. Their motivation on this long course was knowing that their ride was giving the gift of sight to the blind. These cyclist teamed up not only to finish the race, but to help stop the blindness epidemic overseas! Thank you to all who participated.



On September 17th, our second annual casino night took place. Our generous donors gathered together for a night of fun and raised money for our international vision programs. Casino Night continues to prove that curing blindness is a winning bet!




Cusco EXPEDITIONS

Every once in a while, we give our donors an opporunity to see the miracles that are happening and to personally participate. Last year, we were able to pay a visit to Cusco, Peru. During our time there, we went to a school screening in Pisac where we saw 600 children, witnessed surgeries of five people using CharityVision supplies, and we climbed into the Andes and made a donation of school supplies to a rural school in Ábra, Malaga. This expedition was attended by Albion Fit, The Sorenson Legacy Foundation, and various

other donors.





SIGHTBUDDIES

In 2016, we launched a new program called SightBuddies. We have always known about the need for eye care overseas, but we have been so surprised at how many children in our own city need help as well. In one school district alone, we saw 196 children who needed glasses, but were not in a financial situation to purchase them.





DONORS

We express sincere gratitude to the individuals and organizations who have caught our vision and generously donated to our cause with cash and or in-kind donations of supplies and services.

\$100,000+

MARTIN HARMON
MITT & ANN ROMNEY
NU SKIN ENTERPRISES
SORENSON LEGACY FOUNDATION
WALTER J. & PEGGY PLUMB III

\$50,000+

Kelly & Laurie Burt
Kem & Carolyn Gardner
Richard & Susan Jacobsen
The Sabin's Children Foundation

\$25,000+

American Express

Ballif, Mark

George S & Dolores Dore Eccles Foundation

HealthEquity, Inc

Jack & Mary Lois Wheatley

Kim & Marilyn Fletcher

Loran & Doris Cook

Steven Nelson

Stephen & Kristen Samuelian

\$10,000+

1-800-CONTACTS

Andrew Petersen

Brenda Sederberg

Brent & Bonnie Jean Beesley

Cathy Seilhan

Craig & Mary Romney

Elizabeth Findlay

Franklin Richards

Jack Lafontant

Jeffrey & Victoria Schmidt

Jerry & Vickie Moyes

Joshua & Jen Romney

LDS Charities

Louis Andy

Michael Swenson

Mike Fenton

Morgan Stanley

Richard & Nancy Marriott Foundation

Ryan Poelman

Scott & Karen Keller

Taylor Shupe

Vern & Carol Tueller

Wells Fargo

\$5,000+

Charles & Shauna Wheatley

David & Christina Royce

doTERRA

Gail Miller

Haruo & Yoshi Miyagi

International Healthcare

Mark Morse

Matthew Fenton

Menlo F. Smith TTEE

Mike Hammond

Nancy Thurston

Rawal Institute of Health Sciences

Sarah Noble

Scott & Tiera Kimball

Spencer & Jenny Zwick

UTU Global Humanitarian Alliance

Wayne Sleight

Yuri Zelenski

\$2,000+

Anthony Scaramucci

BGDG BGDG

Bryce Baxter

Chip Everest

Chris & Susan Tew

Cilis & Susaii lev

Christie Somers

Clint Ensign

Cynthia Irwin

Duane Millard

Greg Tanner

Janet Field Risi

Jessica Barlow

John Pestana

Kent & Sandy Davis

Kerry Healey

Mark Burton

Mark & Heather Petersen

Michael Deputy

M. Dale Ensign

Peter Goble

Project Perfect World

Richard Johnson

Ronald Ferrin

Ryan Watts

Sarah Beesley

Stuart Stevens

Salt Lake Rotary Foundation

The Community Foundation of Utah

The Rotary Club of Kenilworth

The Rolary Club of Kerlilworth

PARTNERSHIPS

The following major partnerships share our goals and vision. Our impact is greatly magnified with their significant contributions. The synergy created through the efforts and contribution of these non-financial partners is vital to our cause. As we further our mission, we will always seek out quality organizations like these.

1800 contacts







GEORGE S. AND DOLORES DORÉ ECCLES UNDATION













Morgan Stanley



BIO-MED ENGINEERING, INC.





















BOARD OF DIRECTORS






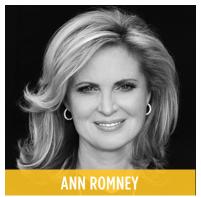






















NDEPENDENT AUDITORS LETTER

INDEPENDENT AUDITOR'S LETTER



We have audited the accompanying financial statements of CharityVision International, Inc. (a nonprofit organization), which comprise the statements of financial position as of December 31, 2016 and 2015 and the related statements of activities, functional expenses, and cash flows for the years then ended, and the related notes to the financial statements.

MANAGEMENT'S RESPONSIBILITY FOR THE FINANCIAL STATEMENTS

Management is responsible for the preparation and fair presentation of these financial statements in accordance with accounting principles generally accepted in the United States of America; this includes the design, implementation, and maintenance of internal control relevant to the preparation and fair presentation of financial statements that are free from material misstatement, whether due to fraud or error.

AUDITOR'S RESPONSIBILITY

Our responsibility is to express an opinion on these financial statements based on our audits. We conducted our audits in accordance with auditing standards generally accepted in the United States of America. Those standards require that we plan and perform the audits to obtain reasonable assurance about whether the financial statements are free of material misstatement.

An audit involves performing procedures to obtain audit evidence about the amounts and disclosures in the financial statements. The procedures selected depend on the auditor's judgment, including the assessment of the risks of material misstatement of the financial statements, whether due to fraud or error. In making those risk assessments, the auditor considers internal control relevant to the entity's preparation and fair presentation of the financial statements in order to design audit procedures that are appropriate in the

circumstances, but not for the purpose of expressing an opinion on the effectiveness of the entity's internal control. Accordingly, we express no such opinion. An audit also includes evaluating the appropriateness of accounting policies used and the reasonableness of significant accounting estimates made by management, as well as evaluating the overall presentation of the financial statements.

We believe that the audit evidence we have obtained is sufficient and appropriate to provide a basis for our audit opinion.

OPINION

In our opinion, the financial statements referred to above present fairly, in all material respects, the financial position of CharityVision International, Inc. as of December 31, 2016 and 2015 and the changes in its net assets and its cash flows for the years then ended, in accordance with accounting principles generally accepted in the United States of America.

OREM, UTAH June 6. 2017

Squire of Company, PC

STATEMENT OF FINANCIAL POSITION

| DECEMBER 31 | 2016 | 2015 | DECEMBER 31 | 2016 | 2015 |
|--------------------------|--|-------------|---------------------------------|-------------|-------------|
| ASSETS | | | LIABILITIES | | |
| CURRENT ASSETS: | | | CURRENT LIABILITIES: | | |
| CASH | \$1,189,041 | \$1,149,860 | CURRENT PORTION OF LEASE | \$145,749 | - |
| ACCOUNTS RECEIVABLE | \$76,070 | \$135,149 | ACCOUNTS PAYABLE | \$159,787 | \$213,369 |
| CONTRIBUTIONS RECEIVABLE | \$152,380 | \$41,926 | ACCRUED EXPENSES | \$34,363 | \$44,523 |
| PREPAID EXPENSES | \$35,596 | \$2,090 | TOTAL CURRENT LIABILITIES | \$339,899 | \$257,892 |
| INVENTORY | \$5,791,460 | \$4,650,551 | | | |
| TOTAL CURRENT ASSETS | \$7,244,547 | \$5,979,576 | LEASE LIABILITIES: | \$545,192 | - |
| | | | TOTAL LIABILITIES: | \$885,091 | \$257,892 |
| FIXED ASSETS: | | | | | |
| EQUIPMENT | \$79,909 | \$73,481 | NET ASSETS: | | |
| ACCUMULATED DEPRECIATION | (\$52,553) | (\$48,160) | UNRESTRICTED | | |
| NET FIXED ASSETS: | \$27,356 | \$25,321 | DESIGNATED FOR INVENTORY | \$5,791,460 | \$4,650,551 |
| DIGHT OF HEE ACCETS | | | UNDESIGNATED | \$921,244 | \$796,454 |
| RIGHT-OF-USE ASSETS: | \$660,892 | - | | | |
| LAND HELD FOR RESALE: | \$35,000 | - | TEMPORARILY RESTRICTED | \$370,000 | \$300,000 |
| TOTAL ASSETS: | \$7,967,795 | \$6,004,897 | | | |
| | - | | TOTAL NET ASSETS | \$7,082,704 | \$5,747,005 |
| and the second | | | TOTAL LIABILITIES & NET ASSETS: | \$7,967,795 | \$6,004,897 |
| III | | | | | |
| | | | | | |
| | | | | | |
| | The same of the sa | | | | |

STATEMENT OF ACTIVITIES

DECEMBER 31 2016 2015

UNRESTRICTED NET ASSETS

| SUPPORT & REVENUE: | | | | | | |
|------------------------------|-------------|-------------|--|--|--|--|
| DONATIONS | \$1,346,511 | \$1,162,784 | | | | |
| IN-KIND DONATIONS | \$7,398,561 | \$5,470,207 | | | | |
| OTHER REVENUE | - | \$31,025 | | | | |
| SALES OF MEDICAL EQUIPEMENT: | | | | | | |
| REVENUE | \$1,083,758 | \$448,087 | | | | |
| DIRECT COSTS | (\$316,278) | (\$192,499) | | | | |
| NET SALE OF MED. EQUIP. | \$767,480 | \$255,588 | | | | |
| SPECIAL EVENTS: | | | | | | |
| REVENUE | \$665,047 | \$1,098,517 | | | | |
| DIRECT EVENT EXPENSES | (\$464,824) | (\$371,599) | | | | |
| NET SPECIAL EVENTS | \$200,223 | \$726,918 | | | | |
| INTEREST | - | \$60 | | | | |
| NET ASSETS RELEASED | | | | | | |

EXPENSES:

FROM RESTRICTIONS

TOTAL SUPPORT & REVENUE

| PROGRAM SERVICES: | | | |
|---------------------------------|-----|-------------|-------------|
| MEDICAL SERVICES | | \$7,980,325 | \$2,903,433 |
| EQUIP. & WAREHOUSING | | \$487,041 | - |
| SUPPORTING SERVICES: | | | |
| MANAGEMENT & GENERAL | - | \$170,625 | \$314,545 |
| FUNDRASING | | \$109,085 | \$77,456 |
| TOTAL EXPENSES | | \$8,747,076 | \$3,295,434 |
| CHANGE IN UNRESTRICTED NET ASSI | ETS | \$1,265,699 | \$4,401,148 |

\$300,000

\$10,012,775

\$50,000

\$7,696,582



STATEMENT OF FUNCTIONAL EXPENSES

| WAGES & PAYROLL TAXES IN-KIND GRANTS \$6,572,573 \$6,572,573 GRANTS \$1,137,036 \$1,137,036 PROFESSIONAL SERVICES \$49,300 \$20,841 \$36,932 \$533 \$107,606 OFFICE - \$9,060 \$26,524 - \$35,584 TRAVEL \$9,589 \$19,833 \$2,722 \$7,433 \$39,577 DEPRECIATION - \$3,115 \$4,202 - \$7,317 OTHER \$7,679 \$1,537 \$24,731 \$582 \$34,529 OCCUPANCY | YEAR ENDED DECEMBER 31, 2014 WAGES & PAYROLL TAXES IN-KIND GRANTS \$186,274 \$280,407 \$75,514 \$100,537 \$642,732 IN-KIND GRANTS \$6,572,573 - - - \$6,572,573 GRANTS \$1,137,036 - - - \$1,137,036 PROFESSIONAL SERVICES \$49,300 \$20,841 \$36,932 \$533 \$107,606 OFFICE - \$9,060 \$26,524 - \$35,584 TRAVEL \$9,589 \$19,833 \$2,722 \$7,433 \$39,577 DEPRECIATION - \$3,115 \$4,202 - \$7,317 OTHER \$7,679 \$1,537 \$24,731 \$582 \$34,529 OCCUPANCY \$17,874 \$152,248 - - \$170,122 | | MEDICAL SERVICES | EQUID & WADEHOUGING | MCMT 9 CENEDAL | FUNDDAIGING | TOTAL FUNCT EVDENCES |
|---|---|-----------------------------|------------------|----------------------|------------------|-------------|-----------------------|
| WAGES & PAYROLL TAXES IN-KIND GRANTS \$6,572,573 \$6,572,573 GRANTS \$1,137,036 \$1,137,036 PROFESSIONAL SERVICES \$49,300 \$20,841 \$36,932 \$533 \$107,606 OFFICE - \$9,060 \$26,524 - \$35,584 TRAVEL \$9,589 \$19,833 \$2,722 \$7,433 \$39,577 DEPRECIATION - \$3,115 \$4,202 - \$7,317 OTHER \$7,679 \$1,537 \$24,731 \$582 \$34,529 OCCUPANCY | WAGES & PAYROLL TAXES \$186,274 \$280,407 \$75,514 \$100,537 \$642,732 IN-KIND GRANTS \$6,572,573 - - - \$6,572,573 GRANTS \$1,137,036 - - - \$1,137,036 PROFESSIONAL SERVICES \$49,300 \$20,841 \$36,932 \$533 \$107,606 OFFICE - \$9,060 \$26,524 - \$35,584 TRAVEL \$9,589 \$19,833 \$2,722 \$7,433 \$39,577 DEPRECIATION - \$3,115 \$4,202 - \$7,317 OTHER \$7,679 \$1,537 \$24,731 \$582 \$34,529 OCCUPANCY \$17,874 \$152,248 - - \$170,122 | | MEDICAL SERVICES | EQUIP. & WAKEHUUSINU | MUMII. & UENEKAL | FUNDKAISINU | IUIAL FUNCI. EXPENSES |
| IN-KIND GRANTS \$6,572,573 - | IN-KIND GRANTS \$6,572,573 - - - \$6,572,573 GRANTS \$1,137,036 - - - - \$1,137,036 PROFESSIONAL SERVICES \$49,300 \$20,841 \$36,932 \$533 \$107,606 OFFICE - \$9,060 \$26,524 - \$35,584 TRAVEL \$9,589 \$19,833 \$2,722 \$7,433 \$39,577 DEPRECIATION - \$3,115 \$4,202 - \$7,317 OTHER \$7,679 \$1,537 \$24,731 \$582 \$34,529 OCCUPANCY \$17,874 \$152,248 - - \$170,122 | EAR ENDED DECEMBER 31, 2014 | | | | | |
| GRANTS \$1,137,036 - - - \$1,137,036 PROFESSIONAL SERVICES \$49,300 \$20,841 \$36,932 \$533 \$107,606 OFFICE - \$9,060 \$26,524 - \$35,584 TRAVEL \$9,589 \$19,833 \$2,722 \$7,433 \$39,577 DEPRECIATION - \$3,115 \$4,202 - \$7,317 OTHER \$7,679 \$1,537 \$24,731 \$582 \$34,529 OCCUPANCY \$17,874 \$152,248 - - \$170,122 | GRANTS \$1,137,036 - - - \$1,137,036 PROFESSIONAL SERVICES \$49,300 \$20,841 \$36,932 \$533 \$107,606 OFFICE - \$9,060 \$26,524 - \$35,584 TRAVEL \$9,589 \$19,833 \$2,722 \$7,433 \$39,577 DEPRECIATION - \$3,115 \$4,202 - \$7,317 OTHER \$7,679 \$1,537 \$24,731 \$582 \$34,529 OCCUPANCY \$17,874 \$152,248 - - \$170,122 | WAGES & PAYROLL TAXES | \$186,274 | \$280,407 | \$75,514 | \$100,537 | \$642,732 |
| PROFESSIONAL SERVICES \$49,300 \$20,841 \$36,932 \$533 \$107,606 OFFICE - \$9,060 \$26,524 - \$35,584 TRAVEL \$9,589 \$19,833 \$2,722 \$7,433 \$39,577 DEPRECIATION - \$3,115 \$4,202 - \$7,317 OTHER \$7,679 \$1,537 \$24,731 \$582 \$34,529 OCCUPANCY \$17,874 \$152,248 - - \$170,122 | PROFESSIONAL SERVICES \$49,300 \$20,841 \$36,932 \$533 \$107,606 OFFICE - \$9,060 \$26,524 - \$35,584 TRAVEL \$9,589 \$19,833 \$2,722 \$7,433 \$39,577 DEPRECIATION - \$3,115 \$4,202 - \$7,317 OTHER \$7,679 \$1,537 \$24,731 \$582 \$34,529 OCCUPANCY \$17,874 \$152,248 - - \$170,122 | IN-KIND GRANTS | \$6,572,573 | - | - | - | \$6,572,573 |
| OFFICE - \$9,060 \$26,524 - \$35,584 CRAVEL \$9,589 \$19,833 \$2,722 \$7,433 \$39,577 DEPRECIATION - \$3,115 \$4,202 - \$7,317 OTHER \$7,679 \$1,537 \$24,731 \$582 \$34,529 OCCUPANCY \$17,874 \$152,248 - - \$170,122 | OFFICE - \$9,060 \$26,524 - \$35,584 CRAVEL \$9,589 \$19,833 \$2,722 \$7,433 \$39,577 DEPRECIATION - \$3,115 \$4,202 - \$7,317 OTHER \$7,679 \$1,537 \$24,731 \$582 \$34,529 OCCUPANCY \$17,874 \$152,248 - - \$170,122 | GRANTS | \$1,137,036 | - | - | - | \$1,137,036 |
| TRAVEL \$9,589 \$19,833 \$2,722 \$7,433 \$39,577 DEPRECIATION - \$3,115 \$4,202 - \$7,317 OTHER \$7,679 \$1,537 \$24,731 \$582 \$34,529 OCCUPANCY \$17,874 \$152,248 - - \$170,122 | TRAVEL \$9,589 \$19,833 \$2,722 \$7,433 \$39,577 DEPRECIATION - \$3,115 \$4,202 - \$7,317 OTHER \$7,679 \$1,537 \$24,731 \$582 \$34,529 OCCUPANCY \$17,874 \$152,248 - - \$170,122 | PROFESSIONAL SERVICES | \$49,300 | \$20,841 | \$36,932 | \$533 | \$107,606 |
| DEPRECIATION - \$3,115 \$4,202 - \$7,317 OTHER \$7,679 \$1,537 \$24,731 \$582 \$34,529 OCCUPANCY \$17,874 \$152,248 - - \$170,122 | DEPRECIATION - \$3,115 \$4,202 - \$7,317 OTHER \$7,679 \$1,537 \$24,731 \$582 \$34,529 OCCUPANCY \$17,874 \$152,248 - - \$170,122 | OFFICE | - | \$9,060 | \$26,524 | - | \$35,584 |
| OTHER \$7,679 \$1,537 \$24,731 \$582 \$34,529 OCCUPANCY \$17,874 \$152,248 - - - \$170,122 | OTHER \$7,679 \$1,537 \$24,731 \$582 \$34,529 OCCUPANCY \$17,874 \$152,248 - - \$170,122 | TRAVEL | \$9,589 | \$19,833 | \$2,722 | \$7,433 | \$39,577 |
| OCCUPANCY \$17,874 \$152,248 \$170,122 | OCCUPANCY \$17,874 \$152,248 \$170,122 | DEPRECIATION | - | \$3,115 | \$4,202 | - | \$7,317 |
| | | OTHER | \$7,679 | \$1,537 | \$24,731 | \$582 | \$34,529 |
| TOTAL \$7,980,325 \$487,041 \$170,325 \$109,085 \$8,747,076 | TOTAL \$7,980,325 \$487,041 \$170,325 \$109,085 \$8,747,076 | OCCUPANCY | \$17,874 | \$152,248 | - | - | \$170,122 |
| | | | | | | | |
| | | DTAL | \$7,980,325 | \$487,041 | \$170,325 | \$109,085 | \$8,747,076 |

SUMMARY BY COUNTRY



| COLLUTBY | CACH CENT | CURRUES SENT | CLASSES SWEN | CURCERIES | VALUE IN U.S. A |
|-------------|-----------|---------------|---------------|-----------|-----------------|
| COUNTRY | CASH SENT | SUPPLIES SENT | GLASSES GIVEN | SURGERIES | VALUE IN US \$ |
| Afghanistan | \$588 | \$12,108 | 0 | 1,000 | \$3,012,696 |
| Argentina | \$7,769 | \$49,086 | 2,841 | 1,712 | \$5,334,905 |
| Bolivia | \$12,893 | \$24,018 | 843 | 1,393 | \$4,258,061 |
| Burma | - | \$46,960 | 10,000 | 1,267 | \$4,347,960 |
| Cambodia | \$27,906 | \$57,065 | 563 | 7 | \$134,121 |
| El Salvador | - | \$31,340 | 16,452 | 8,738 | \$27,067,940 |
| Haiti | \$12,942 | \$83,630 | 1,608 | 905 | \$2,891,972 |
| India | \$160,743 | \$161,500 | 2,948 | 22,467 | \$67,870,643 |
| Indonesia | \$44,138 | \$30,300 | 0 | 2,039 | \$6,191,438 |
| Isreal | - | \$4,500 | 1,200 | 51 | \$217,500 |
| Kenya | \$1,272 | \$23,229 | 0 | 214 | \$666,501 |
| Kiribati | - | - | 0 | 1,880 | \$5,640,000 |
| Kyrgyzstan | \$22,931 | \$38,355 | 0 | 80 | \$278,355 |
| Lebanon | \$594 | \$20,283 | 0 | 98 | \$314,877 |
| Madagascar | - | \$78,561 | 6,437 | 1,811 | \$5,833,411 |
| Nepal | \$19,500 | \$19,500 | 0 | 1,178 | \$3,573,000 |
| Nigeria | \$2,145 | \$48,505 | 14,600 | 17,335 | \$52,785,650 |
| Pakistan | - | \$61,400 | 0 | 1,248 | \$3,805,400 |
| Paraguay | \$6,800 | \$30,211 | 5,467 | 2,952 | \$9,166,361 |
| Peru | \$46,029 | \$201,499 | 1,578 | 3,307 | \$10,247,428 |
| Philippines | \$86,083 | \$159,091 | 125 | 4,661 | \$14,234,424 |
| Samoa | \$3,530 | \$25,198 | 0 | 2,240 | \$6,748,728 |
| Tanzania | \$2,115 | \$16,450 | 0 | 0 | \$18,565 |
| Tonga | \$6,762 | \$25,057 | 0 | 2,800 | \$8,431,819 |
| Uganda | \$1,031 | \$1,900 | 150 | 70 | \$220,431 |
| USA | \$79,827 | \$40,988 | 1,292 | 0 | \$185,415 |
| Zimbabwe | - | \$85,167 | 0 | 1,200 | \$3,685,167 |
| TOTAL | \$522,667 | \$1,375,901 | 66,104 | 80,653 | 247,162,768 |

COUNTRIES SERVED

27

CASH SENT

\$\$522,667

SUPPLIES SENT

1,375,901

GLASSES

∞ 66,104

SURGERIES

80,653

VALUE IN US \$

\$\$\$247,162,768

OVERHEAD %

%2.8

APPROX. COST OF SURGERY

\$\$\$25

*NOT INCLUDING CLINIC CONSTRUCTION COSTS

charityvision

our vision is restoring theirs

CONTACT INFO

A: 3210 N CANYON ROAD SUITE 107 PROVO, UT 84604

P: 435.200.4910

W: CHARITYVISION.NET

INSTAGRAM: INSTAGRAM.COM/CHARITYVISION TWITTER: @CHARITYVISION FACEBOOK: FACEBOOK.COM/CHARITYVISIONCHARITYVISION